

2023 Texas Assessment Conference



National Assessment of Educational Progress (NAEP)



What is NAEP

NAEP 2024 Program Overview

The Future of NAEP

Latest NAEP Results

International Assessments

What is NAEP?

The <u>only</u> assessment that measures what U.S. students know and can do in various subjects across the nation, states, and in some cases, urban districts.

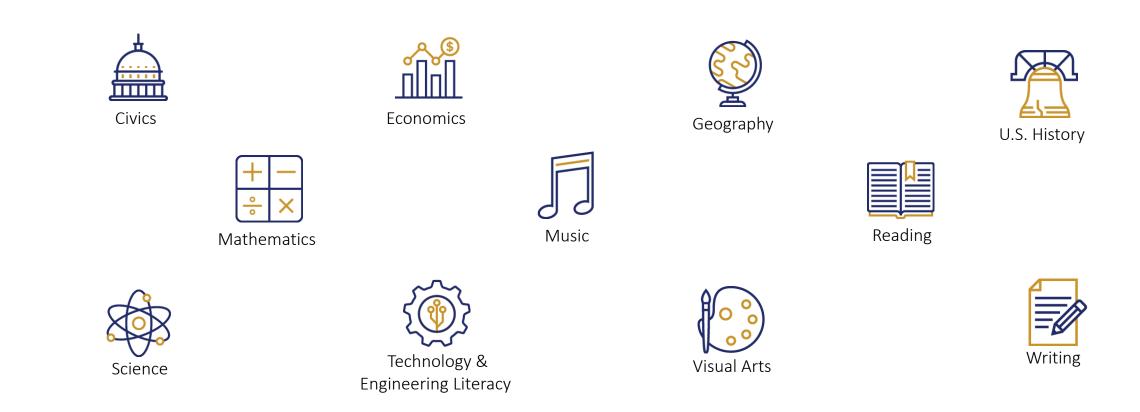
NAEP results are released as "The Nation's Report Card" www.nationsreportcard.gov



National Assessment of Educational Progress



NAEP includes a range of subjects at grades 4, 8, and 12



Most subjects return national results only. State level results are available for reading and mathematics at grades 4 & 8.

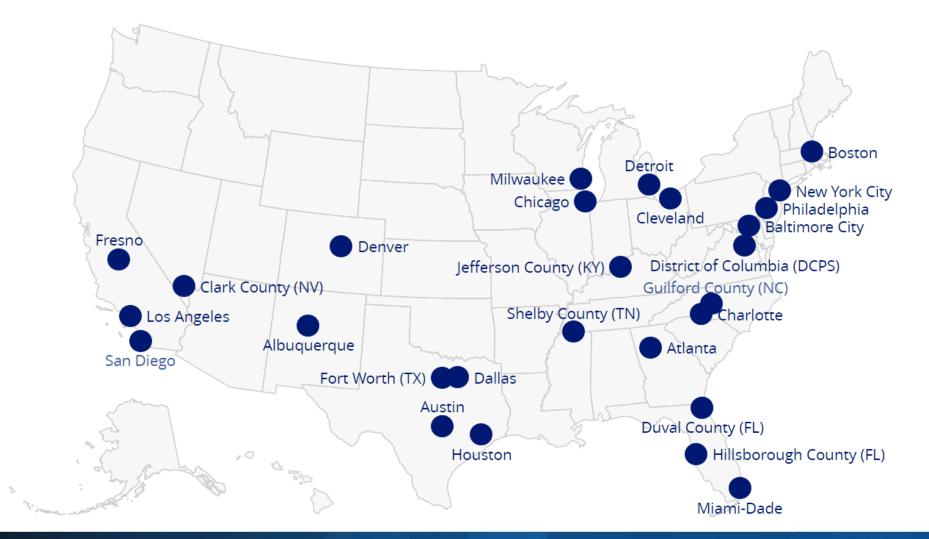


Who participates?

NAEP produces **jurisdiction-level** results for...

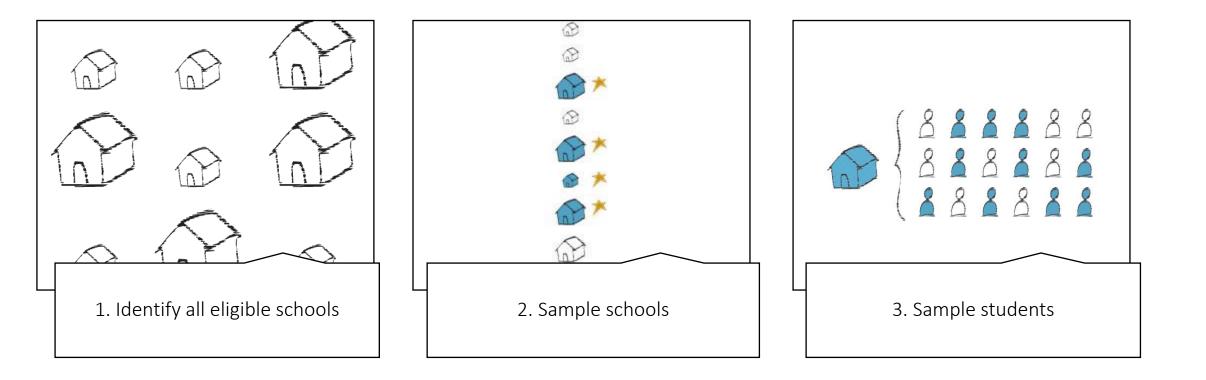
- All 50 states
- Department of Defense Education Activity
- District of Columbia
- 26 urban districts Trial Urban District Assessment (TUDA)

Texas has four districts in the TUDA program





How are schools and students selected?





NAEP Administration

January to March

- Administered as a digitally based assessment on tablets
- Each student assessed in one subject
- Students take a small portion of the item pool
- Accommodations provided as necessary for
 - Students with disabilities
 - English learners

How are NAEP results reported?

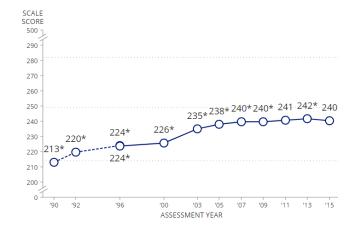
Scale Scores

- 0 500 on mathematics and reading assessments
- Cannot be compared across grade levels or content areas

Achievement Levels

- Below NAEP Basic
- NAEP Basic
- NAEP Proficient
- NAEP Advanced

E XAS ASSESSMENT



Year	below Bas		sic Basic	Profici	ent Advanced		
2015		18	42	33	7		
2013		17*	41	34*	8		
2011		18*	42	34*	7*		
2009		18	43*	33	6*		
2007		18	43*	34*	6*		
2005		20*	44*	31*	5*		
2003		23*	45*	29*	4*		
2000	Э	85*	42	21*	3*		
1996	3	7*	43	19*	2*		
1996 ¹	3	6*	43	19*	2*		
1992 ¹	41	*	41	16* 2	2*		
1990 ¹	50)*	37*	12* 1*			
100 90 80 70 60 50 40 30 20 10 0 10 20 30 40 50 60 70 80 90 100							

NAEP 2024 Program



NAEP 2024 Overview

Operational Assessments (Results released)

- National Assessments
 - Grade 8 Science
 - Grade 12 Mathematics and Reading
 - High School Transcript Study (HSTS)
- National, State, and TUDA Assessments
 - Grades 4 and 8 Mathematics and Reading
 - National Indian Education Study (NIES)
 - Grades 4 and 8 Puerto Rico Mathematics

Pilot Assessments (No results released)

- National Assessments
 - Grades 4 and 8 Mathematics and Reading
 - Grades 4 and 8 Puerto Rico Mathematics



Special Study - High School Transcript Study (HSTS)

The sample includes all high schools selected for NAEP 2024

Transcripts collected for Grade 12 graduates selected for the mathematics assessment

15 students per school (approximately 22,500 students)



School-Based Equipment Proof-of- Concept (SBE POC) Study

The purpose of the 2024 SBE POC is to evaluate the Next-gen systems and logistical administration process to deliver digital-based assessments on school devices using the school-provided internet

Based on the findings of the SBE POC, systems and processes will be refined for the 2025 SBE Field Test



The Future of NAEP

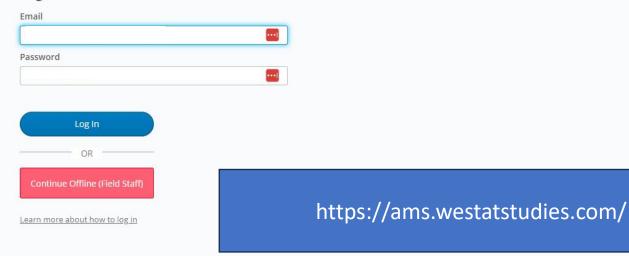


NAEP Assessment Management System (AMS)





Welcome to the Assessment Management System



TEXASASSESSMENT







New NAEP Assessment Management System

- Clean design pulls everything related to a sampled school into one place
- Role-based access control ensures people only see things they're supposed to see.
- To Do List clearly indicates school coordinators must do
- Reduce school burden by reducing number of screens and clicks and streamlining process
- Support "bulk actions" so an accommodation like extended time can quickly be applied to multiple students
- Districts have greater access to support schools
- Goal is to have a common system for all NCES assessments NAEP, PISA, PIRLS



Friendly user interface

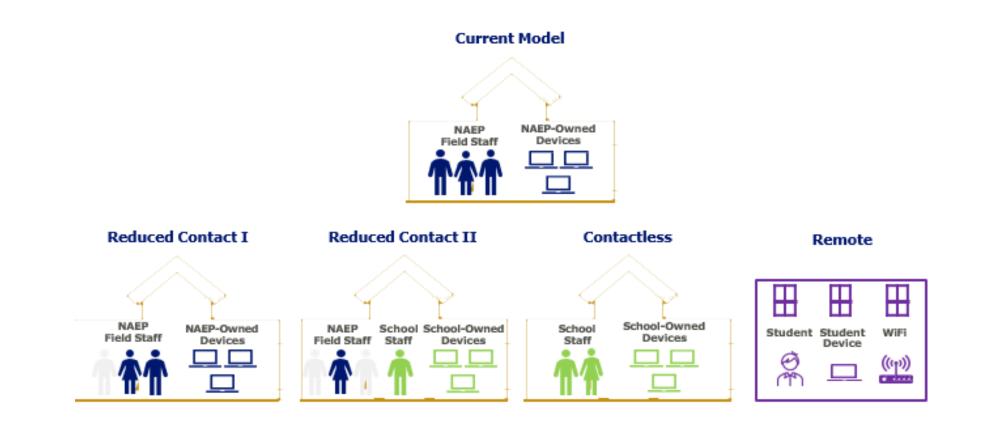
Angelica Paul Mid	dle Schoo	ol		← Pre	vious Next >
Assessment Date Feb 13, 2022	Preassessment Review Call	Feb 13, 2022	Next Task Due Feb 13	, 2022	
Aanage Tags 🐯 Florida Field Trial Gr	ade 4 Pending G	reat principal ×			
Grade 4 NAEP	Field Trial		Gra	de 8 NAEP Field Te	est
School Information			Edit 🗹	Task List	Manage \rightarrow
				Overdue ①	
School Name		ict Name		Lorem ipsum	→ ⁽²⁾
Angelica Paul Middle	Angel	ica Paul School	District	Lorem ipsum	⇒ age
State School ID	NAEP ID	Phone		Lorem ipsum	↓ ↓ ↓ Messages
000341386510398	9934479	(555) 555-1	234		~ 🖓
				To do's 🗎	
Website Open in new tab				Lorem ipsum	→
www.angelicapaulschools.ed	iu			Lorem ipsum	→ →
		Last Up	dated MMM DD, YYYY	Lorennpsum	
				Completed 🗹	~
Address			Edit 🕑		
Street Address 1				Statusos	
603 15th Avenue Southwest				Statuses	Edit 🗹
City	State	Zip Code			
Rochester	MN	55902		Pending Participation Status	
		55562			
 Confirm address is correct Add a mailing address, if 				Community Eligibility National School Lunch Progr	
Mailing Address					
PO BOX 213				Calendar	Manage \rightarrow
City	C 1 1	The Code			



2024 begins a transition to new administration model

- NAEP is planning to move to school-based equipment in the future
- All NAEP devices online using school internet
- Reduced field staff contact model
- Leveraging Next-gen eNAEP technology to streamline field staff role and provide more in-system support for students
- Instead of multiple login screens, there will be one screen to launch the application to all student devices
- Troubleshooting technical issues will be diagnostic data provided by the system
- Other improvements to minimize burden on field staff

Future Innovations for NAEP





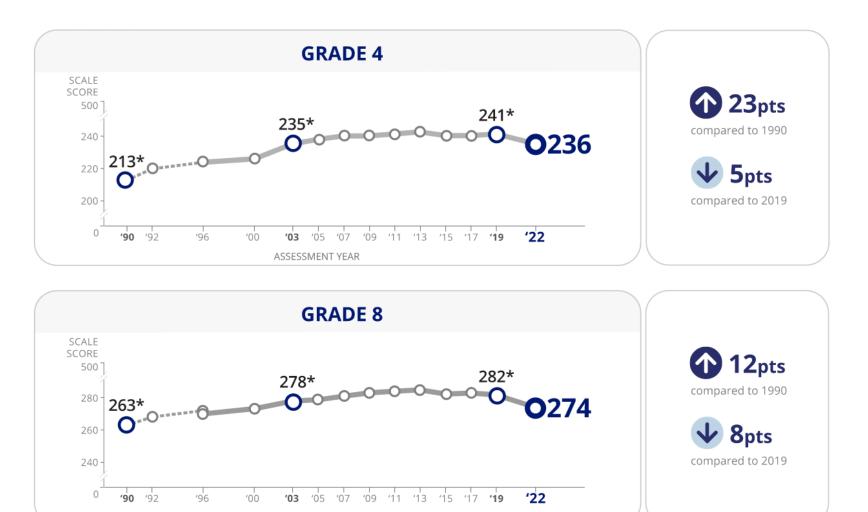
School Communication and Planning

- Key points of contact include district superintendent, school/district technology coordinator, DTC, principal, and NAEP school coordinator
- Technical requirements and assessment support expectations need to be communicated clearly to ensure schools meet minimal specifications
- Preassessment technical readiness checks are needed to verify school networks meet minimum requirements
- Schools may be resistant to connect NAEP-owned devices to school networks.

Mathematics Results National Overview NAEP 2022



Largest ever score declines in mathematics



ASSESSMENT YEAR



Scores decline across states during pandemic

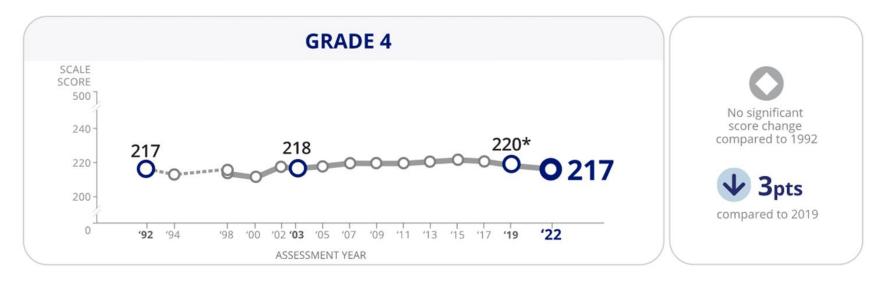


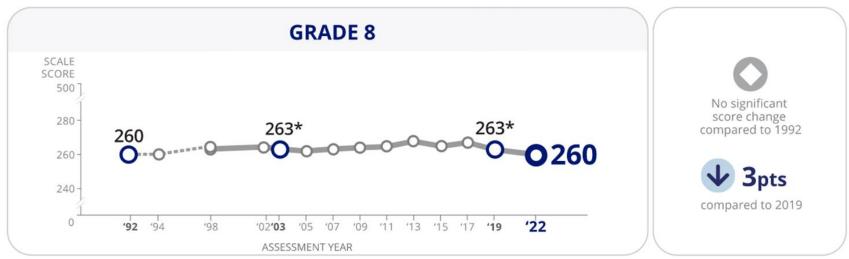


Reading Results National Overview NAEP 2022



Reading scores declined during pandemic






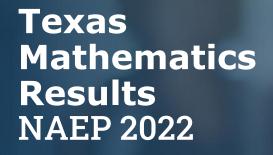
Scores declined across majority of jurisdictions across both grades





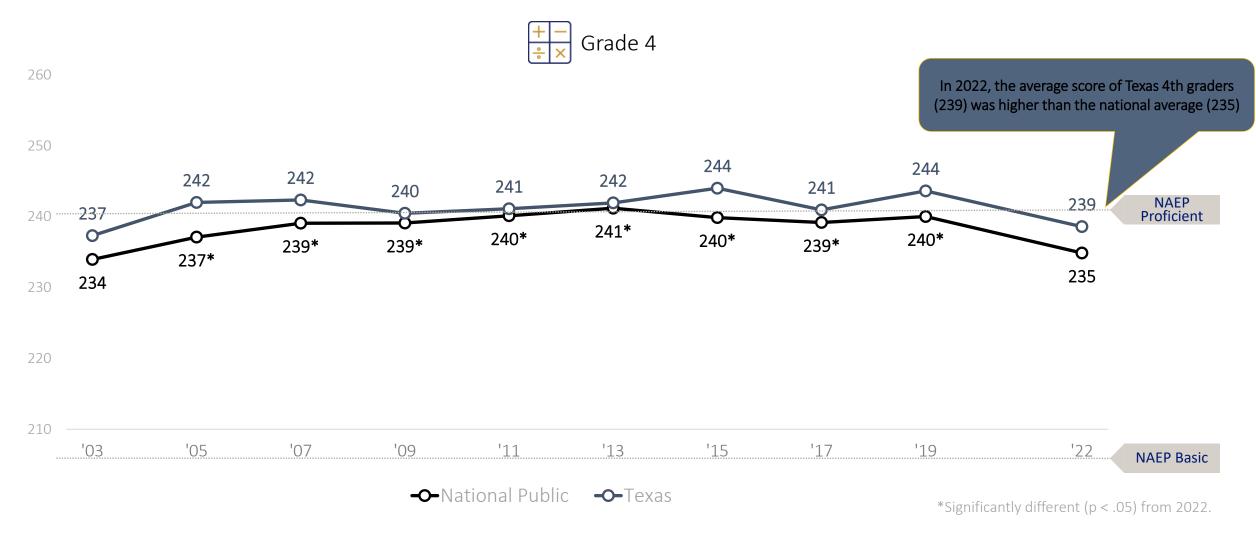






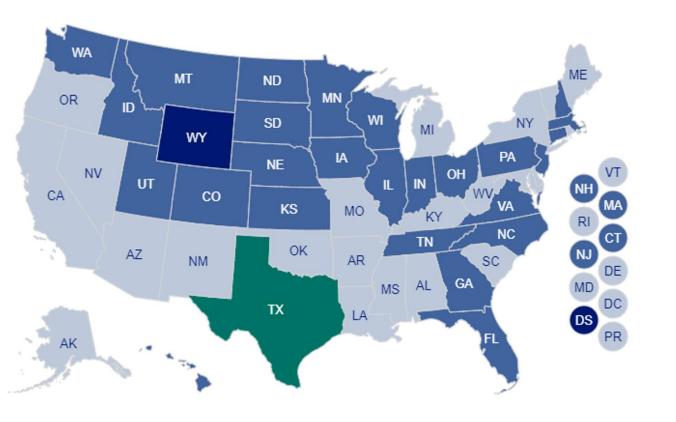


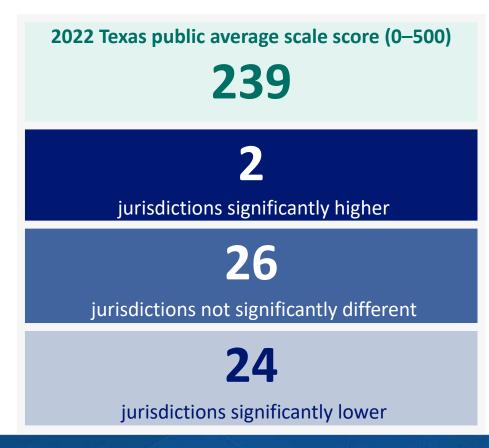
Texas scores higher than the nation



Only DS & WY performer higher than TX, while comparison states CA & NY perform lower

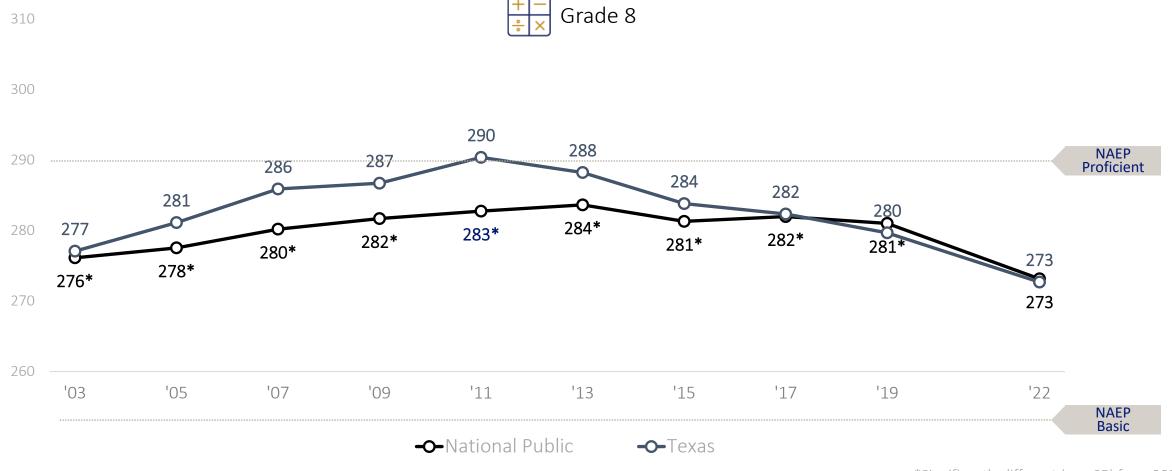
+− ÷× Grade 4







TX scores decline and remain in line with the nation

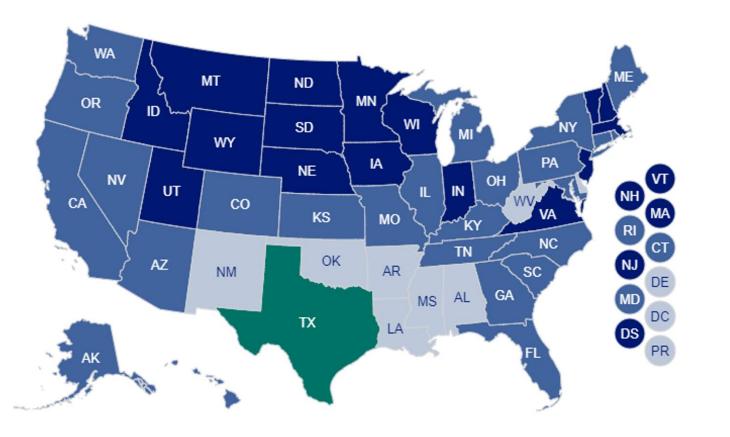


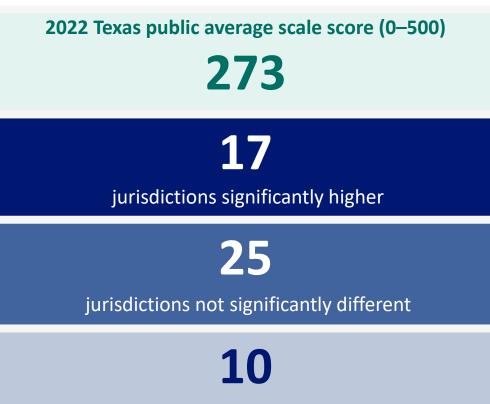
*Significantly different (p < .05) from 2022.



TX performs along with comparison states NY, FL, IL & CA

+ − ÷ × Grade 8





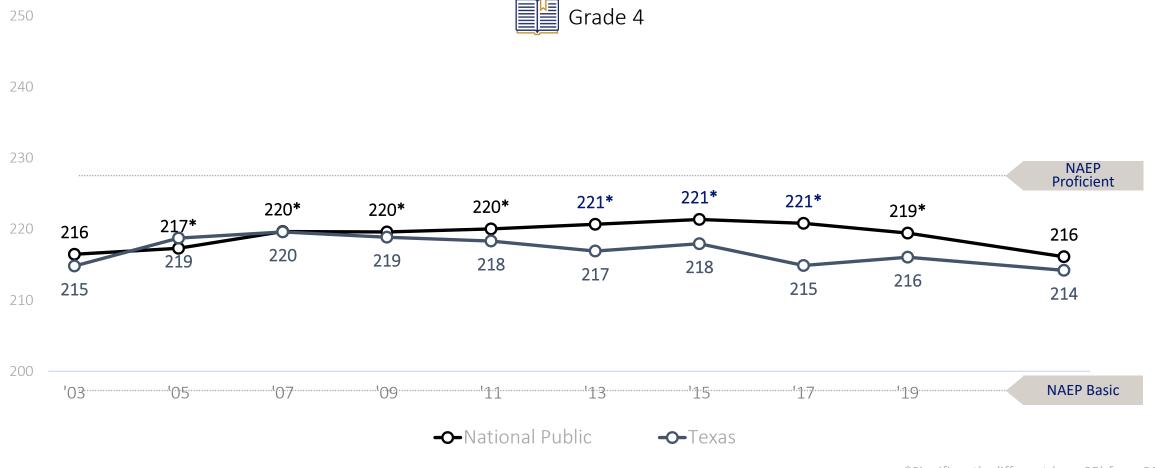
jurisdictions significantly lower



Texas Reading Results NAEP 2022



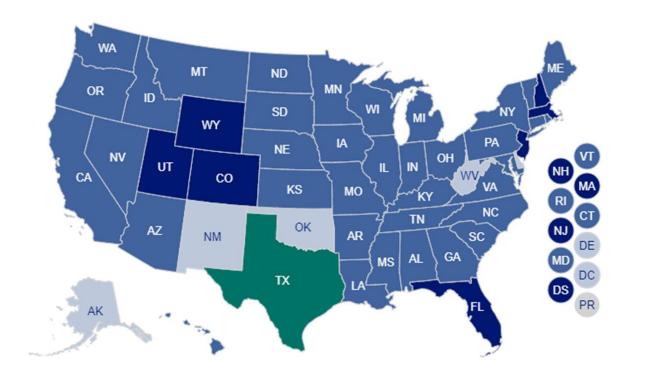
Scores remain statistically unchanged from 2019

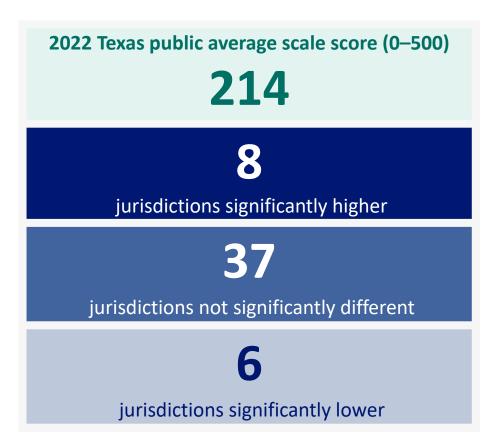


*Significantly different (p < .05) from 2022.

TX joins comparable states (IL, NY & CA) with performance

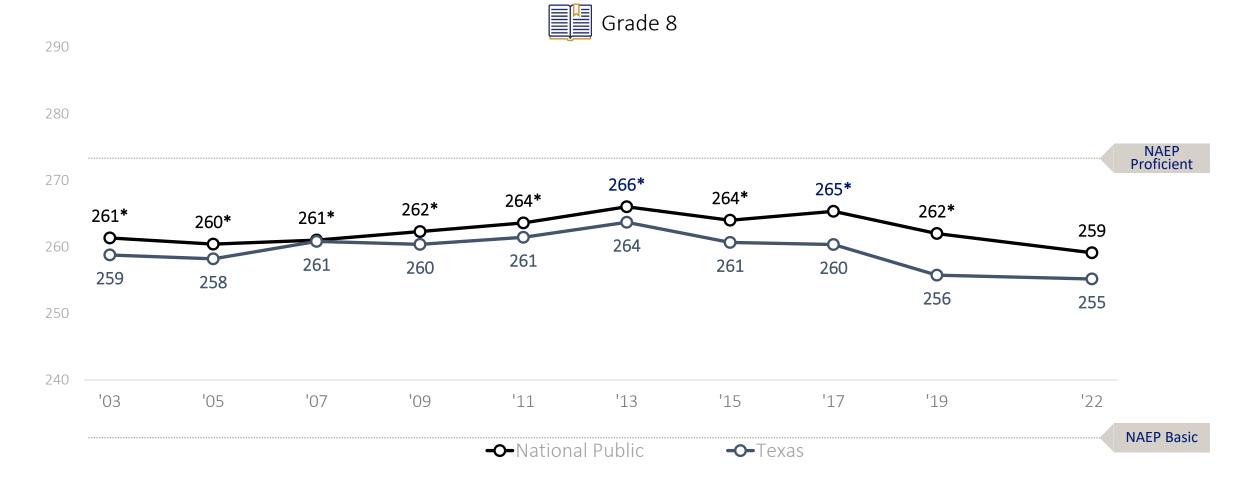
Grade 4







While lower than the nation, Texas 8th grade reading scores remain unchanged from 2019

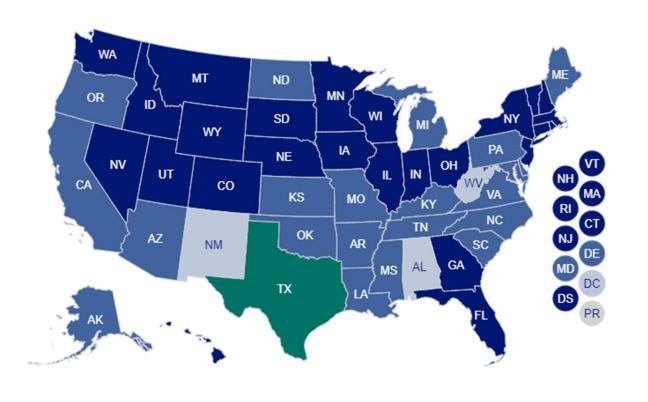


TE **X**AS ASSESSMENT

*Significantly different (p < .05) from 2022.

State Comparisons

Grade 8



2022 Texas public average scale score (0–500)

255

26

jurisdictions significantly higher

21

jurisdictions not significantly different

jurisdictions significantly lower

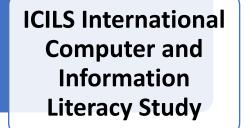


What's Up and Coming in International Studies

0



International Studies



PISA Program for International Student Assessment

TALIS Teaching and Learning International Study

TIMSS Trends in International Mathematics and Science Study

Comparison of International Assessments

	TIMSS	ICILS	PISA	TALIS
Grade or Age	Grades 4 & 8	Grade 8	15-year-olds	Teachers of grades 7, 8 & 9, as well as their principals
Subjects or Content	Math & Science	Computer & Information Literacy; Computational Thinking	Math, Reading & Science Literacy	Teachers, teaching & learning environments
Typical U.S. Assessment Window	March - June	March - May	October - November	March - May
Frequency	Every 4 years	Every 5 years	Every 3 years	Every 6 years



Program for International Student Assessment (PISA) 2025 Field Test

Subjects: mathematics, reading, science, and a new assessment called, "learning in a digital world"

Students: up to 52 15-year-old students in each school

Components: student assessment, student questionnaire, and online school questionnaire

Session timing: approximately 4 hours, including instructions, breaks, and a questionnaire

Assessment window: Spring 2025

More information: https://nces.ed.gov/surveys/pisa/



Teaching and Learning International Survey (TALIS) 2024 Main Study

Survey respondents: school principal and a random sample of up to 35 eligible teachers per school (teachers of students in grades 7, 8, and 9)

Survey content: questions about respondents' backgrounds, work

environments, professional development, beliefs and attitudes about teaching, and pedagogical knowledge

Survey timing: approximately 45-60 minutes

Assessment window: March-April 2024

More information: https://nces.ed.gov/surveys/talis/



Questions?



Find out more!

Visit NAEP: http://nationsreportcard.gov



Kim Ackermann Texas NAEP State Coordinator (512) 463-9536 Kim.Ackermann@tea.Texas.gov